S P E C I F I C A T I O N S

TL-100 Tray Loader


⊜SP Hull

Specifications

Machine Frame	51 mm (2 in) AISI-304 stainless steel
Dimensions (L \times W)	2080 mm × 1115 mm
Height To Working Surface	851 mm – 978 mm (33.5 in – 38.5 in)
Height Overall	Working surface plus 76 mm
HMI	Allen Bradley PanelView Plus 7
PLC	Allen Bradley CompactLogix
Tray Specification	Modified to customer specification
Actuators	High-speed ball screw Servo motor driven
Panels & Cover	AISI-304 stainless steel
Electrical Panel	On-board
Conveyor	AISI-304 stainless steel
Conveyor Track	8.9 mm (3.5 in) Delrin chain (raised track)
Conveyor Motor	1/3 HP DC adjustable speed
Utility Requirements	208 volt, three phase, 60 Hz
Weight	Approximately 227 kg (500 lbs)
Throughput	Up to 300 containers per minute

Vials	OD	Height	Output
ML	ММ	ММ	VPM
2	16	35	300
5	20.8	41.3	220
10	24	45	190
30	30	75	152
50	42.5	73	108
100	52.6	94.5	87
250	64	150	TBD
500	77.5	177	TBD

Vial output is dependent on vial shape and tray width



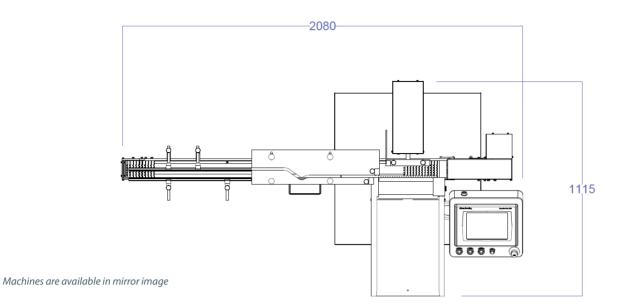
SP Hull TL-100 Tray Loader - Standard Congfiguration Shown

Additional Options


Machine In 316 Stainless Steel		
Safety Guarding With Poly Carbonate Doors And Windows		
Extended Buffer Plate		
Safety Protection With Light Curtains		
Lyo Frame Lowering		
Vision System For Count Verification		
In Process Particle Monitoring		
21 CFR 11 Package		
UI Approved Electrical Cabinet		
Validation Documentation		

TL-100 Tray Loader






Features



The SP Hull Tray Loaders have an adjustable pusher to accommodate different vial patterns without the need of change parts. All movements are recipe driven.



SP Hull Tray Loaders incorporate a buffer plate located in front of the receiving tray. The pusher will start to collate vials in a row by row nested configuration. Once the row count has been achieved, the pusher will complete a long stroke to fill the tray. The pusher will then return to its initial position and start to collate vials in short row by row strokes providing the operator sufficient time to remove the full tray and replace an empty, without stopping production.



A servo driven backstop will stop the row of vials in the proper position for a close pack configuration. This feature is recipe driven.



Watch Videos

https://www.youtube.com/watch? v=ZuK_8a0Kr7A&list=PLDkDgHjk rsjNXBv_5vI6TLMkNjnpjh6mb& index=14_

(=)SP

935 Mearns Road, Warminster, PA 18974 USA | scientificproducts.com +1-800.523.2327 | hello@spindustries.com