

Accessories & Spares

for Series 3 & EZ-2 Evaporators



Disclaimer The original, authoritative version of this document is the English version produced by Genevac Ltd. Subsequent changes to any document made by any third party have not been reviewed nor authenticated by Genevac Ltd. Such changes may include, but are not limited to, translation into languages other than English and additions to or deletions from the original content. Genevac Ltd disclaims responsibility for any and all damages, injuries, warranty claims and/or any other claims associated with such changes, inasmuch as such changes result in content that is different from the authoritative Genevac published version of the document.

Table of Contents

Introduction	4	Bottle Holders	28
Nomenclature	4	Flask Holders	29
Sample Holder Compatibility	4	SampleGenie™	31
Sample Holder Types	5	·	
Heat Transfer	6	60 ml SampleGenie	32
Heat-transfer Plates for Microplates	6	60 ml Drying Adapters	33
Thermal Cushions & Tip Cushions	7	60 ml Lyophilisation/Concentration Adapters	33
Protective Coatings	7	125 ml SampleGenie	34
Sample Holders for Special Applications	7	125 ml Drying Adapters	35
Compatibility with other Manufacturers	7	125 ml Lyophilisation/Concentration Adapters	35
Minimum Order Quantities	7	250 ml SampleGenie	36
First-time Use	8	250 ml Drying Adapters	37
Maintenance	8	250 ml Lyophilisation/Concentration Adapters	37
Inspection	8	Miscellaneous	38
Cleaning	8	Infinity Trolley	38
Glassware	9	Heat-Transfer Plates for Microplates	40
Labelling of Glassware	9	Gilson and Waters Fraction Collection Racks	42
Swings	10	Thermal Cushions	44
Side-bridge Swing	10	Tip Cushions	46
Fast-Stack Swing - Shallow Well	10	Viton Cushion	46
Fast-Stack Swing - Deep Well	10	Thermal Cushion Accessories	47
Sample Holders	11	Spare Parts	48
Tube holders for Side-bridge Swings	11	EZ-2 Consumables	48
One-Piece Tube Holders	16	Series 3 Consumables	50
	19	Series 3 SampleGuard Probes	51
Vial-Holders for Side-Bridge Swings		Genevac Patents	55
One-Piece Vial Holders	25		
Centrifuge Tube Holders	26		
Microcentrifuge Tube Holders	27		

Introduction

Genevac sample holders are manufactured from high-grade, solid aluminium to exacting specifications, including precise mass-balancing to ensure smooth operation of the evaporator.

Selection of the correct sample holder is a critical factor in optimising evaporation performance for your selected application. If you have any questions regarding the best sample holder for your application, please contact your local Genevac representative.

The common holders and SampleGenie adaptors are listed here. For the full range, please contact you local Genevac representative.

Nomenclature

Throughout this brochure, the following terms are used:

Tube Holder: A sample holder that accommodates tubes with rounded ends.

Vial Holder: A sample holder that accommodates vials with flat ends. **Bottle Holder**: A sample holder that accommodates bottles with flat ends. **Flask Holder**: A sample holder that accommodates round-bottomed flasks.

Sample holders intended for use with tubes with conical or tapered ends are identified individually.

Sample Holder Compatibility

Sample holders within this brochure are intended for use in Genevac Series 3, Series 2 and EZ-2 series centrifugal evaporators. They are not suitable for use in other evaporators or similar products.

Sample holder compatibility is indicated as follows:



Some sample holders are subject to limitations of use, or require accessories to function. Limitations and/or required accessories will be indicated as follows:

NOTE: Requires Cushion (supplied)

Sample Holder Types

A comprehensive range of sample holders is available to suit tubes, vials, beakers, flasks, microplates etc. Sample holders come in two varieties: one-piece holders, and two-part holders with side-bridge swings.

NOTE: The maximum weight of the swing, holder and sample shall not exceed 1.5 kg.

One-piece Sample Holders

One-piece sample holders are those in which the swing is integral to the holder.



One-piece sample holder



One-piece sample holder with integral top-plate

Two-part Sample Holders

Two-part sample holders are those that consist of a sample holder and separate sidebridge swing.





Separate sample holder and side-bridge swing

All sample-holders are designed to lift cleanly out of the rotor to allow for easy sample loading.

Heat Transfer

A major factor in determining the speed of evaporation is the rate at which heat is transferred into the sample. Greater heat transfer means faster evaporation. In Genevac Series 3 and EZ-2 Series evaporators, heat transfer is optimised via the following methods:

High-quality Aluminium Rotors and Sample Holders

Genevac evaporators use high-quality aluminium, ensuring the highest thermal conductivity. This allows the most efficient heat transfer, at the lowest weight.


Precision Engineering

Sample holder tube wells must be manufactured to high tolerance to ensure no gaps between the wall and the glassware that would reduce heat transfer or result in breakage. Centre of gravity and mass must be correct to ensure even heat distribution and rotor balance. Precision engineering combines with over two decades of experience to ensure perfect evaporation every time.

Heat-transfer Plates for Microplates

Heat-transfer plates provide improved evaporation results when using microplates. Improvements will be seen in evenness of sample drying across the plate, and for some applications, heat-transfer plates may help to reduce evaporation times by up to 50%. Improvements are most notable when using deep-well or mid-well plates.

When using heat-transfer plates with pliable thermal pads, the plate should be inserted into the swing with the metal base-plate facing downwards (in contact with the swing). The microplate is loaded onto the top of the pad.



NOTE: Heat-transfer plates are for use with microplates only.

NOTE: Heat-transfer plates **shall** not be fitted with out microplates.

NOTE: Thermal pads are consumables and be replaced when cracks are observed.

Thermal Cushions & Tip Cushions

Thermal Cushions and Tip Cushions provide improved evaporation results in a similar manner to thermal pads used with heat-transfer plates, and prolong glassware lifetimes by helping to absorb the high centrifugal load applied by Genevac evaporators. Use of thermal or tip cushions is mandatory with some sample holders.

Sample holders that require the use of thermal or tip cushions are supplied with a starter pack of cushions to allow immediate use.

Cushions are consumable items and must be replaced when worn or damaged. Genevac recommends purchasing additional cushions to allow for periodic replacement.

Protective Coatings

Standard aluminium sample holders are hard anodised (water sealed) for protection against all common organic solvents, including strong acids such as TFA, HCl and Thionyl chloride.

NOTE: HCl and Thionyl chloride should only be evaporated in systems that are HCl-compatible. These systems are specifically built to resist attack from HCl and Thionyl chloride.

NOTE: The colouring of the anodised surface finish may vary from batch to batch; this is normal and does not affect the performance of the sample holder.

Sample Holders for Special Applications

As the market leader in centrifugal evaporation, Genevac manufacture sample holders to suit almost every common application. If you have a special application or unusual tube size that is not available in the current range of sample holders, Genevac offers a bespoke sample holder design service. Please contact your local Genevac representative for more information.

Compatibility with other Manufacturers

Please check the Genevac website for guides to compatibility with Radleys and Metler Toledo Autochemistry (Bohdan) products.

Minimum Order Quantities

A minimum order quantity of two applies to sample holders, side-bridge swings, heat-transfer plates and SampleGenie assemblies.

First-time Use

When using sample holders for the first time, always check that they are compatible with the evaporator. Load the sample holders with empty tubes (or vials, plates etc. as appropriate) and place the holder and swing assembly onto the rotor. Swing the rotor by hand, allowing the sample holder to reach its fully horizontal state, to make sure that no part of the assembly touches the rotor or chamber.

Maintenance

Inspect and clean the sample holders on a regular basis, and always following any incident of solvent spillage or glass breakage.

Inspection

Visually inspect the sample holders and swings to check for any spilled solvent or debris, especially in the sample holder wells. Spilled solvent can cause debris to adhere to the sample holders, creating raised points that place additional stress on the glassware.

Superficial surface damage such as scratches do not affect the performance of the sample holder. If deep pits or crevices begin to form, or if there is any structural damage (e.g. bending, deformation), immediately stop using it. Contact the Genevac Service department for evaluation.

Repeated use of sample holders with strong acids may cause colour fading over time. This is normal and does not affect the integrity of the sample holders.

Check the state of all thermal or tip cushions. Replace cushions at the first sign of wear or damage to reduce the risk of glass breakage.

Cleaning

Clean off any adhered dirt or debris by washing the sample holders in soapy water, or with a cleaning solvent such as methanol or acetone. Once washed, rinse the sample holders in clean water. Alternatively, wash in a dishwasher at 90°C. Once washed, inspect the sample holder again to ensure that all adhered dirt, debris and solvent residue is removed.

Always dry the sample holders thoroughly after cleaning. Never place wet sample holders in the evaporator.

NOTE: The most likely cause of glassware breakage is a small fragment of glass from a previous glass breakage which has become stuck in a sample holder well. It is therefore very important that sample holders are cleaned thoroughly after any occurrence of glass breakage.

Glassware

Some Genevac evaporators subject samples to accelerations in excess of 500 times gravity. This allows for excellent evaporation, but places a high degree of stress on the glassware. Selection of suitable glassware is essential to avoid glassware breakage and ensure perfect evaporation.

Always use high-quality glassware from recognised manufacturers of international repute. Experience has shown that 'own-brand' catalogue glassware can have highly variable dimensions and manufacturing quality; this kind of glassware is not recommended for use in Genevac evaporators due to excessive risk of breakage.

When selecting glassware, ensure the following:

- Reputable scientific glassware manufacturer
- High quality, machine-made borosilicate glass
- Minimum 1.2 mm wall thickness

Re-use of glassware in centrifugal evaporators gradually reduces the strength of the glassware. Replace all glassware regularly to avoid breakage.

Damaged Glassware

Even a small scratch can reduce the strength of glassware by a significant degree. Do not use glassware that is scratched, chipped, cracked or otherwise damaged. Do not use metal spatulas, wire brushes or similar hard instruments to clean glassware or remove dried samples.

Labelling of Glassware

There are two common methods of labelling glassware in laboratory environments. Both types can cause problems in the evaporator.

Paper/Thin Film Labels

The label effectively increases the diameter of the tube (especially if it wraps around the tube more than once). When the tube is not fully snug in the holder, heat transfer is reduced and any raised points (e.g. tiny fragments of glass from a previous breakage, small lumps of paper towel left behind after cleaning, or the label itself) place additional stress on the glassware.

Ceramic Etched

Ceramic-etched labelling weakens the glass. Genevac recommend testing new tubes for breakage before purchasing glassware in bulk.

Swings

Side-bridge Swing							
	Max footprint	129.0 x 87.0 mm	Part Numbe	er			
	Mass	380 g	70-0578	3			
	Details		Compatibility				
		Suitable for use with all systems including HCl compatible. Holds a range of sample holders.	EZ-2	✓			
			S2	✓			
			S3	✓			

Fast-Stack Swing - Shallow Well							
	Max plate height	19 mm	Part Numb	er			
	Max footprint	129.0 x 87.0 mm	70-1338				
	Mass	523 g	Compatibili	ity			
		Suitable for use with all systems including HCl compatible. Holds 4 shallow-well	EZ-2	✓			
	Details		S2	✓			
		microplates.	S3	✓			

Fast-Stack Swi	ng - Deep V	Vell		
	Max plate height	45 mm	Part Numb	er
	Max footprint	129.0 x 87.0 mm	70-161	2
	Mass	400 g	Compatibil	ity
		NOTE: Requires two heat-transfer pads	EZ-2	✓
		(supplied). Suitable for use with all systems including HCl compatible. Holds 2 deep-well microplates.	S2	✓
			S3	✓
	Details	NOTE: Heat-transfer plates shall not be		
		fitted with out microplates.		
		NOTE: Thermal pads are consumables and		
		be replaced when cracks are observed.		

Sample Holders

Tube holders for Side-bridge Swings


	Tube Dimensions (mm)	Diameter	Length	Part Numb	er
	Nominal	10	75	10-500	0
	Limits	9.8 to 10.3	55 to 75	Compatibili	ity
		Holds up to 40 tubes.		EZ-2	✓
	Details			S2	✓
				\$3	✓

	Tube Dimensions (mm)	Diameter	Length	Part Numb	er
	Nominal	12	75	10-502	5
	Limits	11.8 to 12.3	55 to 75	Compatibil	ity
		Holds up to 40 tubes.		EZ-2	✓
	Details			S2	✓
				S3	✓


	Tube Dimensions (mm)	Diameter	Length	Part Numb	er
	Nominal	12	100	10-500	1
	Limits	11.8 to 12.3	75 to 102	Compatibili	ity
		Holds up to 40 tubes.		EZ-2	✓
	Details			S2	✓
				S3	✓

	Tube Dimensions (mm)	Diameter	Length	Part Numb	er
	Nominal	13	75	10-504	7
	Limits	12.8 to 13.3	55 to 75	Compatibility	
		Holds up to 40 tubes.		EZ-2	✓
	Details			S2	✓
				S3	✓


	Tube Dimensions (mm)	Diameter	Length	Part Numb	er
	Nominal	6	51	10-5086	
	Limits	5.5 to 6.3	35 to 75	Compatibility	
	Details	Holds up to 187 tubes.		EZ-2	✓
				S2	✓
				S3	✓



	Tube Dimensions (mm)	Diameter	Length	Part Numb	er
	Nominal	13	100	10-5002	
l	Limits	12.8 to 13.3	75 to 102	Compatibil	ity
			EZ-2	✓	
J	Details Holds up to 40 tubes.		tubes.	S2	✓
				S3	✓



	Tube Dimensions (mm)	Diameter	Length	Part Number	
	Nominal	13.5	100	10-5003	
	Limits	13.3 to 13.8	75 to 102	Compatibility	
1				EZ-2	✓
	Details Holds up to 40 tubes.		S2	✓	
				S3	✓



Tube Dimensions (mm)	Diameter	Length	Part Number	
Nominal	15	75	10-5046	
Limits	14.8 to 15.3	55 to 75	Compatibility	
			EZ-2	✓
Details Holds up to 28 tubes.		S2	✓	
			S3	✓




	Tube Dimensions (mm)	Diameter	Length	Part Numb	er
	Nominal	15	100	10-5008	
	Limits	14.8 to 15.3	75 to 102	Compatibility	
				EZ-2	✓
	Details	Holds up to 28 tubes.		S2	✓
				S3	✓

	Tube Dimensions (mm)	Diameter	Length	Part Numb	er
	Nominal	16	75	10-504	8
	Limits	15.8 to 16.3	55 to 75	Compatibil	ity
				EZ-2	✓
	Details	Holds up to 24	tubes.	S2	✓
				S3	✓

	Tube Dimensions (mm)	Diameter	Length	Part Numb	er
	Nominal	16	100	10-500	4
	Limits	15.8 to 16.3	75 to 102	Compatibil	ity
				EZ-2	✓
	Details	Holds up to 24	tubes.	S2	✓
				S3	✓

	Tube Dimensions (mm)	Diameter	Length	Part Numb	er
	Nominal	16.5	50	10-506	9
	Limits	16.3 to 16.8 40 to 60		Compatibility	
				EZ-2	✓
	Details	Holds up to 24	tubes.	S2	✓
				S3	✓

	Tube Dimensions (mm)	Diameter	Length	Part Numb	er
	Nominal	17	83	10-504	2
	Limits	16.3 to 17.3	75 to 90	Compatibil	ity
					✓
	Details	For tapered m tubes. Holds u		S2	✓
		tubes. Holus u	p to 24 tubes.	S3	✓




	Tube Dimensions (mm)	Diameter	Length	Part Number	
9	Nominal	17	100	10-5005	
	Limits	16.8 to 17.3	75 to 102	Compatibil	ity
				EZ-2	✓
	Details Holds up to 24 tubes.	S2	✓		
				\$3	✓



	Tube Dimensions (mm)	Diameter	Length	Part Number	
ì	Nominal	18	100	10-500	6
I	Limits	17.8 to 18.3	75 to 102	Compatibility	
				EZ-2	✓
	Details	Holds up to 24 tubes.		S2	✓
				S3	✓



	Tube Dimensions (mm)	Diameter	Length	Part Numb	er
	Nominal	18	105	10-5073	
	Limits	17.8 to 18.3	75 to 110	Compatibility	
•				EZ-2	✓
	Details	Holds up to 20 tubes.		S2	✓
				S3	✓



	Tube Dimensions (mm)	Diameter	Length	Part Numb	er
	Nominal	24	100	10-5044	
	Limits	23.8 to 24.3	75 to 102	Compatibility	
				EZ-2	✓
	Details	Holds up to 12	tubes.	S2	✓
				S3	✓



	Tube Dimensions (mm)	Diameter	Length	Part Numb	er
	Nominal	27.5	100	10-501	2
	Limits	27.3 to 27.8 75 to 110		Compatibility	
88				EZ-2	✓
	Details	Holds up to 8 t	tubes.	S2	✓
				S3	✓

	Tube Dimensions (mm)	Diameter	Length	Part Numb	er
	Nominal	28	100	10-507	1
	Limits	27.8 to 28.3	75 to 110	Compatibil	ity
				EZ-2	✓
	Details	Holds up to 10	tubes.	S2	✓
				S3	✓

	Tube Dimensions (mm)	Diameter	Length	Part Numb	er
	Nominal	30	100	10-501	8
	Limits	29.8 to 30.3	75 to 102	Compatibil	ity
				EZ-2	✓
	Details	Holds up to 8 t	tubes.	S2	✓
				S3	✓

One-Piece Tube Holders



Tube Dimensions (mm)	Diameter	Length	Part Number	
Nominal	16	125	10-5070	
Limits	15.8 to 16.3	110 to 132	Compatibility	
			EZ-2	✓
Details	Holds up to 24 tubes.		S2	✓
			S3	✓



Tube Dimensions (mm)	Diameter	Length	Part Numb	er
Nominal	16	150	10-502	0
Limits	15.8 to 16.3	110 to 152	Compatibility	
	Holds up to 12 tubes.		EZ-2	✓
Details			S2	✓
			S3	✓



Tube Dimensions (mm)	Diameter	Length	Part Number	
Nominal	16.5	125	10-505	0
Limits	16.3 to 16.8	110 to 132	Compatibility	
	Holds up to 20 tubes.		EZ-2	✓
Details			S2	✓
			S3	✓



Tube Dimensions (mm)	Diameter	Length	Part Number	
Nominal	17	150	10-5022	
Limits	16.8 to 17.3	110 to 152	Compatibility	
			EZ-2	✓
Details	Holds up to 24 tubes.		S2	✓
			S3	✓



	Dimensions (mm)	Diameter	Length	Part Numb	er
	Nominal	17.5	140	10-505	5
	Limits	17.0 to 17.8	105 to 142	Compatibility	
		Holds up to 12 tubes.		EZ-2	✓
	Details			S2	✓
				S3	✓



Tube Dimensions (mm)	Diameter	Length	Part Numb	er
Nominal	18	150	10-501	5
Limits	17.8 to 18.3	110 to 152	Compatibility	
	Holds up to 12 tubes.		EZ-2	✓
Details			S2	✓
			S3	✓



Tube Dimensions (mm)	Diameter	Length	Part Number	
Nominal	20	150		
Limits	19.8 to 20.3	110 to 152	Compatibility	
	Holds up to 10 tubes.		EZ-2	✓
Details			S2	✓
			S3	✓



Tube Dimensions (mm)	Diameter	Length	Part Number	
Nominal	24	150	10-5026	
Limits	23.8 to 24.3 110 to 152		Compatibil	ity
	Compatible with Radleys Details Carousel and STEM reaction		EZ-2	✓
Details			S2	✓
	stations. Holds up to 6 tubes.		S3	✓




Tube Dimensions (mm)	Diameter	Length	Part Number 10-5027	
Nominal	25	150		
Limits	24.8 to 25.3	110 to 152	Compatibility	
	Details Holds up to 6 tubes.		EZ-2	✓
Details			S2	✓
		S3	✓	



Tube Dimensions (mm)	Diameter	Length	Part Number	
Nominal	26	150		
Limits	25.8 to 26.3	102 to 155	Compatibility	
	Details Holds up to 6 tubes.		EZ-2	✓
Details			S2	✓
			S3	✓



ber
6
ility
✓
✓
✓
_



Tube Dimensions (mm)	Diameter	Length	Part Number	
Nominal	45	150	10-5064	
Limits	44.8 to 45.8	110 to 152	Compatibility	
			EZ-2	✓
Details	Holds up to 2 tubes.		S2	✓
			S3	✓



Tube Dimensions (mm)	Diameter	Length	Part Numb	er
Nominal	27.5	140	10-508	4
Limits	27.3 to 27.8	110 to 145	Compatibility	
			EZ-2	✓
Details Holds up		tubes.	S2	✓
			S3	✓

Vial-Holders for Side-Bridge Swings

	Vial Dimensions (mm)	Diameter	Length	Part Numb	er
	Nominal	8	35	10-504	5
	Limits	7.5 to 8.3	30 to 40	Compatibili	ity
				EZ-2	✓
	Details	Holds up to 96	vials.	S2	✓
				S3	✓

	Vial Dimensions (mm)	Diameter	Length	Part Numb	er
	Nominal	10	45	10-502	9
	Limits	9.5 to 10.3	35 to 45	Compatibil	ity
				EZ-2	✓
	Details	Holds up to 48	s vials.	S2	✓
				S3	✓

	Vial Dimensions (mm)	Diameter	Length	Part Numb	er
	Nominal	11	35	10-503	2
	Limits	10.7 to 11.5	30 to 40	Compatibil	ity
60				EZ-2	✓
	Details	Holds up to 48	vials.	S2	✓
				S3	✓

	Vial Dimensions (mm)	Diameter	Length	Part Numb	er
	Nominal	11.5	55	10-507	4
	Limits	11.0 to 11.8	40 to 60	Compatibil	ity
				EZ-2	✓
	Details	Holds up to 48	s vials.	S2	✓
				S3	✓

	Vial Dimensions (mm)	Diameter	Length	Part Numb	er
	Nominal	12	35	10-502	4
	Limits	ts 11.3 to 12.1 30 to 40		Compatibility	
		Including GC a	uto-sampler	EZ-2	✓
	Details	vials.		S2	✓
		Holds up to 48	vials.	S3	✓

	Vial Dimensions (mm)	Diameter	Length	Part Numb	er
	Nominal	13	50	10-503	4
	Limits	12.5 to 13.3	30 to 50	Compatibil	ity
				EZ-2	✓
	Details	Holds up to 40	vials.	S2	✓
				S3	✓

	Vial Dimensions (mm)	Diameter	Length	Part Numb	er
	Nominal	14.5	45	10-503	5
	Limits	14.0 to 14.8	35 to 50	Compatibil	ity
				EZ-2	✓
	Details	Holds up to 24	vials.	S2	✓
				S3	✓

	Vial Dimensions (mm)	Diameter	Length	Part Numb	er
	Nominal	14.5	65	10-501	6
	Limits	14.0 to 14.8	55 to 75	Compatibil	ity
				EZ-2	✓
	Details	Holds up to 24	vials.	S2	✓
				S3	✓

	Vial Dimensions (mm)	Diameter	Length	Part Numb	er
	Nominal	15	45	10-503	7
	Limits	14.3 to 15.1	35 to 50	Compatibil	ity
				EZ-2	✓
	Details	Holds up to 24	vials.	S2	✓
				S3	✓

	Vial Dimensions (mm)	Diameter	Length	Part Numb	er
	Nominal	15	65	10-502	1
	Limits	14.3 to 15.1	55 to 75	Compatibility	
				EZ-2	✓
	Details	Holds up to 24	vials.	S2	✓
				S3	✓

	Vial Dimensions (mm)	Diameter	Length	Part Numb	er
	Nominal	15.5	45	10-503	8
	Limits	15.0 to 15.8	35 to 50	Compatibil	ity
				EZ-2	✓
	Details	Holds up to 24	vials.	S2	✓
				\$3	✓

	Vial Dimensions (mm)	Diameter	Length	Part Numb	er
	Nominal	16	100	10-506	7
	Limits	15.5 to 16.3	75 to 102	Compatibil	ity
				EZ-2	✓
S S	Details	Holds up to 24	vials.	S2	✓
				\$3	✓

	Vial Dimensions (mm)	Diameter	Length	Part Numb	er
	Nominal	16.5	65	10-502	8
	Limits	16.2 to 17.0	55 to 75	Compatibil	ity
				EZ-2	✓
	Details	Holds up to 24 vials.		S2	✓
				S3	✓

	Vial Dimensions (mm)	Diameter	Length	Part Numb	er
	Nominal	17	40	10-500	7
	Limits	16.3 to 17.1	38 to 50	Compatibil	ity
				EZ-2	✓
	Details	Holds up to 24	vials.	S2	✓
				S3	✓

	Vial Dimensions (mm)	Diameter	Length	Part Numb	er
	Nominal	17	65	10-503	0
	Limits	16.5 to 17.3	55 to 75	Compatibil	ity
		Including 2 dram vial. Holds up to 24 vials.		EZ-2	✓
	Details			S2	✓
		1101u3 up to 24	viais.	\$3	✓

	Vial Dimensions (mm)	Diameter	Length	Part Numb	er
	Nominal	17.5	45	10-503	1
	Limits	17.0 to 17.8	40 to 50	Compatibil	ity
				EZ-2	✓
	Details	Holds up to 24	vials.	S2	✓
				S3	✓

	Vial Dimensions (mm)	Diameter	Length	Part Numbe	
	Nominal	18	45	10-503	3
	Limits	17.7 to 18.5	40 to 50	Compatibil	ity
				EZ-2	✓
	Details	Holds up to 24 vials.	vials.	S2	✓
				S3	✓

	Vial Dimensions (mm)	Diameter	Length	Part Numb	er
	Nominal	20	65	10-503	6
	Limits	19.5 to 20.3	55 to 75	Compatibility	
				EZ-2	✓
	Details	Holds up to 18 vials.	vials.	S2	✓
				S3	✓

	Vial Dimensions (mm)	Diameter	Length	Part Numb	er
	Nominal	20.5	65	10-504	0
	Limits	20.0 to 20.8	55 to 75	Compatibility	
				EZ-2	✓
	Details	Holds up to 18 vials.		S2	✓
				S3	✓

	Vial Dimensions (mm)	Diameter	Length	Part Numb	er
	Nominal	21	65	10-503	9
	Limits	20.5 to 21.3	55 to 75	Compatibility	
				EZ-2	✓
	Details	Holds up to 18	vials.	S2	✓
				S3	✓

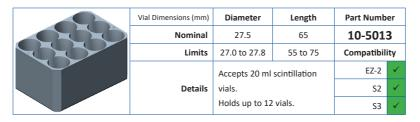
	Vial Dimensions (mm)	Diameter	Length	Part Numb	er
	Nominal	21.5	65	10-504	1
	Limits	21.0 to 21.8	55 to 75	Compatibil	ity
				EZ-2	✓
	Details	Holds up to 18 vials.		S2	✓
				S3	✓

	Vial Dimensions (mm)	Diameter	Length	Part Numbe	
	Nominal	22.5	50	10-506	2
	Limits	22.0 to 22.8	38 to 50	Compatibil	ity
				EZ-2	✓
	Details	Holds up to 12	vials.	S2	✓
				\$3	✓

	Vial Dimensions (mm)	Diameter	Length	Part Numb	er
	Nominal	23	85	10-507	9
	Limits	22.5 to 23.3	75 to 102	Compatibil	ity
S 555				EZ-2	✓
	Details	Holds up to 15	vials.	S2	✓
				S3	✓

	Vial Dimensions (mm)	Diameter	Length	Part Numb	er
	Nominal	23.5	65	10-501	9
	Limits	23.0 to 23.8	55 to 75	Compatibil	ity
				EZ-2	✓
	Details	Holds up to 12	vials.	S2	✓
				S3	✓

	Vial Dimensions (mm)	Diameter	Length	Part Numb	er
	Nominal	24	45	10-507	5
	Limits	23.7 to 24.5	45 to 75	Compatibil	ity
				EZ-2	✓
	Details	Holds up to 12	vials.	S2	✓
				S3	✓



	Vial Dimensions (mm)	Diameter	Length	Part Number	
	Nominal	27.5 100		10-5010	
	Limits	27.0 to 27.8	75 to 110	Compatibility	
	N	NOTE: Requires Co	NOTE: Requires Cushion (supplied).		
		Accepts 40 ml scir		S2 ✓	
	Details	Holds up to 8 vials		S3 ✓	
		Replacement cush (each), 10-1551 (p		_	

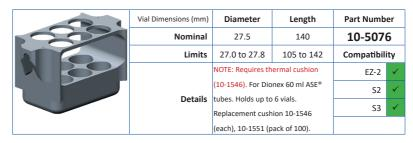
	Vial Dimensions (mm)	Diameter	Length	Part Numb	er
	Nominal	30	65	10-507	8
	Limits	29.5 to 30.3	55 to 75	Compatibility	
				EZ-2	✓
	Details	Holds up to 8 v	/ials.	S2	✓
				\$3	✓

	Vial Dimensions (mm)	Diameter	Length	Part Numb	er
	Nominal	35	100	10-506	8
	Limits	34.5 to 35.8	75 to 102	Compatibil	ity
			·		✓
	Details	Holds up to 6	vials.	S2	✓
				S3	✓

REP I	Vial Dimensions (mm)	Diameter	Length	Part Numb	er
	Nominal	40	75	10-5085	
	Limits	39.5 to 40.4	72 to 80	Compatibil	ity
				EZ-2	✓
	Details	Holds up to 6 v	vials.	S2	✓
				S3	✓

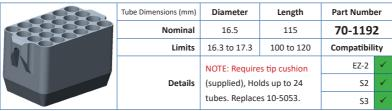
	Vial Dimensions (mm)	Diameter	Length	Part Numb	er
	Nominal	7	32	10-5087	
	Limits	6.5 to 7.5	22 to 42	Compatibil	ity
				EZ-2	✓
	Details	Holds up to 11	.7 vials.	S2	✓
				S3	✓

One-Piece Vial Holders



ASE® is a registered trademark of Dionex Corporation.

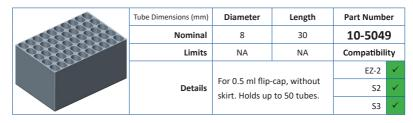
Centrifuge Tube Holders



For 30° ended 15 ml centrifuge tubes. Replacement cushion 10-1585 (each), 10-1602 (pack of 24).

	Tube Dimensions (mm)	Diameter	Length	Part Numb	er
	Nominal	29.5	115	10-505	4
	Limits	28.5 to 29.8 100 to 115		Compatibility	
		For 70° ended	50 ml	EZ-2	✓
	Details	centrifuge tub	es. Holds up to	S2	✓
		10 tubes.		S3	✓

Microcentrifuge Tube Holders



	Tube Dimensions (mm)	Diameter	Length	Part Numb	er
	Nominal	10	40	10-504	3
	Limits	NA	NA	Compatibil	ity
		·		EZ-2	✓
	Details	For 1.5 ml flip-	• •	S2	✓
		skirt. Holds up to 32 tubes.		S3	✓

	Tube Dimensions (mm)	Diameter	Length	Part Numb	er
	Nominal	8	30	10-501	1
	Limits	NA	NA	Compatibil	ity
-				EZ-2	✓
	Details	For 2.0 ml flip-	' '	S2	✓
		skirt. Holds up to 24 tubes.		\$3	✓

	Tube Dimensions (mm)	Diameter	Length	Part Numb	er
	Nominal	17	40	10-508	9
	Limits	NA	NA	Compatibil	ity
80				EZ-2	✓
	Details	For 5.0 ml flip-	• •	S2	✓
		skirt. Holds up to 16 tubes.		S3	✓

Bottle Holders



	Bottle Dimensions (mm)	Diameter	Length	Part Numb	er
	Nominal	60.5	125	10-506	1
	Limits	59.5 to 62	105 to 127	Compatibil	ity
		,		EZ-2	✓
	Details	Holds 2 bottle	S.	S2	✓
				S3	✓

	Bottle Dimensions (mm)	Diameter	Length Part Nu		er
	Nominal	70	140	70-179	5
	Limits	69 to 70.8	110 to 140	Compatibili	
		NOTE: Requires cushion		EZ-2	✓
	Details	(supplied). Rep	olacement	S2	✓
		cushion: 04-89	963.	S3	✓

Including Schott 250ml & 400ml beaker.

	Bottle Dimensions (mm)	Diameter	Length	Part Numb	er
	Nominal	82	152	10-506	3
M	Limits	81 to 82.8	110 to 152	Compatibil	ity
		NOTE: Not for	use with EZ-2	EZ-2	✓
	Details	Mark 1 model	s.	S2	✓
		Requires cushi	on (supplied).	S3	✓

For 500 ml bottle. Holds one bottle.

Replacement cushion 10-1543 (each), 10-1553 (pack of 100).

Flask Holders

Flask socket sizes are European ISO-standard joint sizes. The first number represents the outer diameter at the widest part of the ground glass joint section in millimetres. The second number represents the length of the joint section in millimetres.

	Flask Volume	25 ml	Part Number	
	Socket Size	19/26 to 24/29	70-0538	
	Details	NOTE: Requires cushion	Compatibil	ity
		(supplied). Holds 6 flasks. Replacement cushion 10-1546	EZ-2	✓
			S2	✓
		(each), 10-1551 (pack of 100).	S3	✓

	Flask Volume	50 ml	Part Number	
	Socket Size	29/32	70-0539	
		NOTE: Requires cushion	Compatibil	ity
	Details	(supplied). Holds 4 flasks. Replacement cushion 10-1540	EZ-2	✓
			S2	✓
		(each), 10-1556 (pack of 100).	S 3	✓



	Flask Volume	50 ml	Part Number	
	Socket Size	24/29 to 29/32	70-1026	
	Details	NOTE: Requires cushion	Compatibili	ity
		(supplied). Holds 4 flasks. Replacement cushion 10-1540	EZ-2	✓
			S2	1
		(each), 10-1556 (pack of 100).	S3	✓

	Flask Volume	100 ml	Part Number	
	Socket Size	19/26 to 24/29	70-0657	
	Details	NOTE: Requires cushion (supplied).	Compatibili	ity
		Compatible with Radleys	EZ-2	✓
		6-piece Carousel. Holds 3 flasks. Replacement cushion 10-1541	S2	×
		(each), 10-1555 (pack of 48).	S3	×

	Flask Volume	100 ml	Part Numb	
	Socket Size	29/36 to 19/32	70-0579	
	Details	NOTE: Requires cushion	Compatibil	ity
		(supplied). Holds 3 flasks.	EZ-2	✓
		Replacement cushion 10-1541	S2	×
		(each), 10-1555 (pack of 48).	S3	×

	Flask Volume	250 ml	Part Numb	er
	Socket Size	19/22 to 29/32	70-0580	
	Details	NOTE: Requires cushion (supplied).	Compatibil	ity
		Compatible with Radleys	EZ-2	✓
		6-piece Carousel. Holds 1 flask. Replacement cushion 10-1543	S2	✓
		(each), 10-1553 (pack of 12).	S3	✓

	Flask Volume	500 ml	Part Numb	er
	Socket Size	19/32 to 29/32	70-0582	
	Details	NOTE: Requires cushion	Compatibil	ity
		(supplied). Holds 1 flask. Replacement cushion 10-1544	EZ-2	✓
			S2	×
		(each), 10-1552 (pack of 12).	S3	×

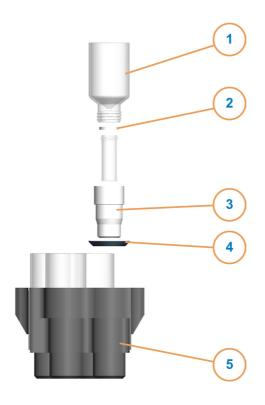
	Flask Volume	500 ml	Part Number	
	Socket Size	19/32 to 29/32	10-1616	
	Details	NOTE: Requires cushion (supplied).	Compatibility	
		Max. flask height: 156mm. Holds 1 flask. Replacement cushion 10-1544	EZ-2	×
			S2	✓
		(each), 10-1552 (pack of 12).	S3	✓

SampleGenie™

The revolutionary SampleGenie technology enables large volume samples to be dried or concentrated directly into a variety of small vials. Where HPLC purification fractions are used, fractions are combined into one tube and dried or fast lyophilised into the final vial.



60 ml SampleGenie



Item	Description	Qty in Set	Part Number
1	Flask	10	70-1153
2	Seal for GC vials - white Viton		70-1359
	Seal for GC vials - perfluoroelastomer		70-1360
	Seal for all vials except GC - white Viton	•	70-1361
	Seal for all vials except GC - perfluoroelastomer	•	70-1362
3	Adapter	•	••
4	Cushion for 60 ml SampleGenie - Viton	10	70-1448
5	Sample Holder:		
	SampleGenie set with white Viton seals	1	70-1340
	SampleGenie set with perfluoroelastomer seals	1	70-1341

Specify quantity when ordering

^{• •} Refer to following table for 60 ml adapter part numbers Please specify adapter type when ordering complete assemblies.

60 ml Drying Adapters

Code	Max. Vial Diameter (mm)	Vial Length (mm)	Part Number
AE	11.8	30.5 to 33.5	04-6214
AG	11.8	45.5 to 48.5	04-6615
AD	13.5	38.5 to 41.5	04-6174
AL	15.3	30.5 to 33.5	04-7593
AB	15.3	43.5 to 46.5	04-6155
AF	15.3	48.5 to 51.5	04-4686
AK	15.6	38.5 to 41.5	04-7302
AM	16.6	48.5 to 51.5	15-0448
AJ	16.8	43.5 to 46.5	04-6756
AA	17.3	48.5 to 51.5	04-6156
АН	19.8	38.5 to 41.5	04-6619
AC	20.3	48.5 to 51.1	04-6166



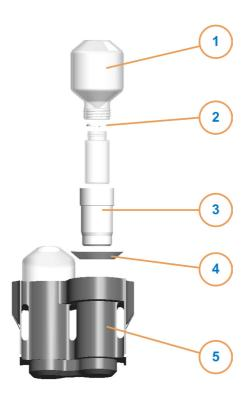
60 ml Lyophilisation/Concentration Adapters

Code	Max. Vial Diameter (mm)	Vial Length (mm)	Part Number
AE	11.8	30.5 to 33.5	04-6215
AG	11.8	45.5 to 48.5	04-6614
AD	13.5	38.5 to 41.5	04-6175
AL	15.3	30.5 to 33.5	04-7592
AB	15.3	43.5 to 46.5	04-6130
AF	15.3	48.5 to 51.5	04-4688
AK	15.6	38.5 to 41.5	04-7301
AM	16.6	48.5 to 51.5	15-0450
AJ	16.8	43.5 to 46.5	04-6757
AA	17.3	48.5 to 51.5	04-6110
AH	19.8	38.5 to 41.5	04-6618
AC	20.3	48.5 to 51.1	04-6167



NOTE: Code is shown on the base of the adaptor.

125 ml SampleGenie



Item	Description	Qty in Set	Part Number
1	Flask	10	70-1157
2	Seal for GC vials - white Viton	•	70-1359
	Seal for GC vials - perfluoroelastomer		70-1360
	Seal for all vials except GC - white Viton	•	70-1363
	Seal for all vials except GC - perfluoroelastomer	•	70-1364
3	Adapter		••
4	Cushion for 125 ml SampleGenie - PTFE	8	70-1373
5	Sample Holder:		
	SampleGenie set with white Viton seals	1	70-1346
	SampleGenie set with perfluoroelastomer seals	1	70-1347

Specify quantity when ordering

• • Refer to following table for 125 ml adapter part numbers Please specify adapter type when ordering complete assemblies.

125 ml Drying Adapters

Code	Max. Vial Diameter (mm)	Vial Length (mm)	Part Number
BE	11.8	30.5 to 33.5	04-6216
ВС	15.3	43.5 to 46.5	04-6162
BG	15.3	48.5 to 51.5	04-6378
BB	16.8	33.5 to 36.5	04-6161
BM	16.8	43.5 to 46.5	04-6759
ВН	17.3	48.5 to 51.5	04-6390
BF	17.3	58.5 to 61.5	04-6292
BL	18.0	43.5 to 46.5	04-6737
ВО	18.3	38.5 to 41.5	04-7645
BK	21.8	55.5 to 58.5	04-6606
BJ	23.8	58.5 to 61.5	04-6454
BN	24.3	48.5 to 51.5	04-6979
BA	27.3	58.5 to 61.5	04-6048
BD	28.3	58.5 to 61.5	04-6190



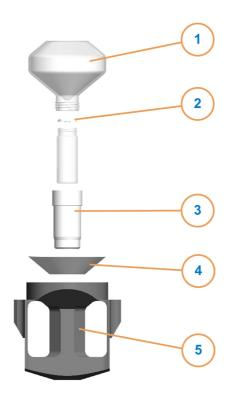
125 ml Lyophilisation/Concentration Adapters

Code	Max. Vial Diameter (mm)	Vial Length (mm)	Part Number
BE	11.8	30.5 to 33.5	04-6217
ВС	15.3	43.5 to 46.5	04-6160
BG	15.3	48.5 to 51.5	04-6377
BB	16.8	33.5 to 36.5	04-6159
BM	16.8	43.5 to 46.5	04-6760
ВН	17.3	48.5 to 51.5	04-6389
BF	17.3	58.5 to 61.5	04-6293
BL	18.0	43.5 to 46.5	04-6739
ВО	18.3	38.5 to 41.5	04-7644
ВК	21.8	55.5 to 58.5	04-6605
BJ	23.8	58.5 to 61.5	04-6453
BN	24.3	48.5 to 51.5	04-6980
BA	27.3	58.5 to 61.5	04-6049
BD	28.3	58.5 to 61.5	04-6192



NOTE: Code is shown on the base of the adaptor.

250 ml SampleGenie



Item	Description	Qty in Set	Part Number
1	Flask	4	70-1158
2	Seal for GC vials - white Viton	•	70-1359
	Seal for GC vials - perfluoroelastomer	-	70-1360
	Seal for all vials except GC - white Viton	•	70-1363
	Seal for all vials except GC - perfluoroelastomer	•	70-1364
3	Adapter	•	••
4	Cushion for 125 ml SampleGenie - PTFE	4	70-1358
5	Sample Holder:		
	SampleGenie set with white Viton seals	1	70-1352
	SampleGenie set with perfluoroelastomer seals	1	70-1353

Specify quantity when ordering

^{• •} Refer to following table for 250 ml adapter part numbers Please specify adapter type when ordering complete assemblies.

250 ml Drying Adapters

Code	Max. Vial Diameter (mm)	Vial Length (mm)	Part Number
CF	11.8	30.5 to 33.5	04-6218
CE	15.3	43.5 to 46.5	04-6186
CD	17.3	58.5 to 61.5	04-6184
CH	21.3	68.5 to 71.5	04-6363
CC	27.3	58.5 to 61.5	04-6182
CA	27.3	68.5 to 71.5	04-6163
CG	28.3	58.5 to 61.5	04-6238
СВ	28.3	68.5 to 71.5	04-6168



250 ml Lyophilisation/Concentration Adapters

Code	Max. Vial Diameter (mm)	Vial Length (mm)	Part Number
CF	11.8	30.5 to 33.5	04-6219
CE	15.3	43.5 to 46.5	04-6172
CD	17.3	58.5 to 61.5	04-6171
CH	21.3	68.5 to 71.5	04-6245
CC	27.3	58.5 to 61.5	04-6170
CA	27.3	68.5 to 71.5	04-6144
CG	28.3	58.5 to 61.5	04-6239
СВ	28.3	68.5 to 71.5	04-6169



NOTE: Code is shown on the base of the adaptor.

Miscellaneous

Infinity Trolley

The Infinity Trolley is a modular system designed to accommodate a range of Genevac evaporation equipment. The trolley provides safe and durable support for the evaporator, whilst occupying the minimum amount of laboratory space. The lower "truck" can be extended to provide access to items on the lower shelf.



Approximate Infinity Trolley Dimensions:

740 mm x 733 mm x 835 mm (W x D x H)

When truck is fully extended, add 500 mm to depth. For optional side-shelf, add 260 mm to width.



Infinity Trolley		Part Number
Description	Infinity Trolley	70-1850
Details	Compatible with miVac, EZ-2 S Synergy and Series 3 evaporato	



Infinity Trolley Acces	Part Number	
Description	Shelf Kit	70-1635
Details	Bolts to the back of the Infinity fitted to left- and right-hand sid	

	Infinity Trolley Accessory		Part Number
	Description	Joining Kit	70-1636
	Details	Plate and fixing screws to secu Infinity Trolley to another adja Any number of Infinity Trollies together, using one joining kit being joined. NOTE: Not suitab Series 3 systems.	cent Trolley. may be joined for each Trolley

-	Infinity Trolley Accessory		Part Number
	Description	Series 3 Deflector Plate & Joining Kit	70-1900
	Details	Designed specifically for the Se Infnity Trolley joining kit includ plate to direct exhaust airflow evaporator. NOTE: Suitable for use with Se only.	es a deflector away from the



Heat-Transfer Plates for Microplates

Heat-Transfer Plates provide improved evaporation results when using microtitre plates. Heat-Transfer Plates are suitable for use with microtitre plates only.

	Heat-Transfer Plates		Part Number
	Description	HTP - Complete Assembly	70-1786
	Details	Heat-Transfer Plate with pliable Compatible with all types of de that fit within the footprint of side-bridge swing.	eep-well plate

40	Heat-Transfer Plates		Part Number
	Description	HTP - Base Plate	70-1787
	Details	Replacement base plate (only) Plate Assembly.	for Heat-Transfer

Heat-Transfer Plates		Part Number
Description	HTP - Thermal Pad	70-1788
Details	Replacement thermal pad (onl Transfer Plate Assembly.	y) for Heat-

Heat-Transfer Plates		Part Number
Description	HTP - Thermal Pad (old style)	70-1614
Details	Replacement thermal pad (only) for older version Heat-Transfer Plates.	
	NOTE: Suitable for use with old Transfer Plates, part number 70	

NOTE: Heat-Transfer Plate assembly 70-1786 is supplied with deep-well fast-stack swings (70-1612), and may also be used with standard side-bridge swings (70-0578).

NOTE: Thermal Pads are a consumable item. They may be turned over, allowing both sides of the pad to be used before replacement.

Highly durable, solid aluminium Heat-Transfer Plates are available to suit a range of microtitre plates. Please contact your local Genevac representative for more details.



NOTE: Solid Heat-Transfer Plates should only be used with the type of mictotitre plate for which they were specified.

Gilson and Waters Fraction Collection Racks

Genevac offer a range of innovative options that help interface fraction collection systems directly to a Genevac evaporator. Gilson 215 and Waters 2767 systems are currently supported.

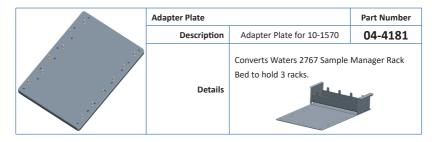
To interface with the fraction collection system, Genevac provide a simple sample holder carrier which fits directly onto the fraction collection bed. Genevac sample holders fit into the carrier to make up a complete fraction collection rack. Once fractions are collected, the sample holders can be placed directly into the Genevac evaporator with no need to label, mark or manipulate individual tubes. Sample holders can be marked to indicate their location within the fraction collection rack.

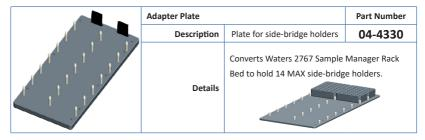
A range of sample holders is available, including standard sample holders and specially-designed holders which ensure uniform spacing between tubes and help reduce fraction collector re-programming.

NOTE: Waters 2767 users will require the adapter plate when using 16 mm diameter tubes.

Further information, including a technical article discussing Fraction Collection Racks in greater detail, is available upon request from your local Genevac representative.

Rack		Part Number
Description	Rack	10-1570
Details	For use with Waters Fraction C Holds 4 tube holders (e.g. 10-5	





NOTE: The items listed above represent a small sample from the range of fraction collection racks that Genevac can provide. Please contact your local Genevac representative for more details.

Thermal Cushions

Genevac Thermal Cushions prolong glassware lifetime and dramatically reduce sample drying time. The use of Thermal Cushions is mandatory with some sample holders.

Thermal Cushion		Part Number
Diameter	25 mm	10-1564
Details	Special. Please specify quantity require Pack of 100 also available unde 10-1565.	· ·

Thermal Cushion		Part Number
Diameter	28 mm	10-1546
Details	For use with flasks or tubes up specify quantity required when Pack of 100 also available unde 10-1551.	n ordering.

Thermal Cushion		Part Number
Diameter	33 mm	10-1540
Details	For use with flasks up to 50 ml Please specify quantity require Pack of 100 also available unde 10-1556.	d when ordering.

	Thermal Cushion		Part Number
	Diameter	38 mm	10-1542
	Details	For use with flasks up to 170 m Please specify quantity require Pack of 48 also available under 10-1554.	ed when ordering.

	Thermal Cushion		Part Number
	Diameter	42 mm	10-1541
	Details	For use with flasks up to 100 m Please specify quantity require Pack of 48 also available under 10-1555.	d when ordering.

	Thermal Cushion		Part Number
	Diameter	68 mm	10-1543
	Details	For use with flasks up to 250 m Please specify quantity require Pack of 12 also available under 10-1553.	d when ordering.

	Thermal Cushion		Part Number
	Diameter	82 mm	10-1544
	Details	For use with flasks up to 500 n Please specify quantity require Pack of 12 also available under 10-1552.	ed when ordering.

Tip Cushions

	Tip Cushion		Part Number
	Quantity	Set of 24	70-1371
	Details	For use with sample holder 10-	-5065.

	Tip Cushion		Part Number
	Quantity	Set of 24	10-1602
	Details	For use with sample holder 70	-1004.

Viton Cushion

Viton Thermal Cushion		Part Number
Diameter	68 mm	04-8963
Details	For use with sample holders 70 10-5060. Please specify quantity require	

Thermal Cushion Accessories

Accessory		Part Number
Description	Applicator	04-3822
Details	For use with thermal cushion.	

Accessory		Part Number	
	Description	Spatula	04-3869
	Details	For use with thermal cushion.	

Spare Parts

EZ-2 Consumables

The following parts are compatible with all EZ-2 series evaporators that have a detachable condenser jar.

	Spare Part		Part Number
	Description	Lamp Assembly (non-HCl)	70-1116/S
		For use with EZ-2.2, EZ-2.3 and EZ-2 Elite n HCl compatible systems only.	
	Details	Lamp assembly consists of: lan	., .

	Spare Part		Part Number
	Description	Lamp Assembly (HCI)	70-1156/S
	Details	For use with EZ-2.2, EZ-2.3 and EZ compatible systems only.	
	Details	Lamp assembly consists of: lan clear Robax glass and sealing o	., . ,

	Spare Part		Part Number
	Description	Infra-Red Lamp	AC9060
	Details	For use with EZ-2.2, EZ-2.3 and Lamp only.	l EZ-2 Elite.

Spare Part	Part Number	
Description	Lid Seal	04-5094/S
Details	For use with EZ-2.2, EZ-2.3 and	l EZ-2 Elite.

9	Spare Part	Part Number	
	Description	Jar Seal Kit	70-1494/S
	Details	For use with EZ-2.2 and EZ-2.3. Seal and thread insert kit for co	

	Spare Part	Part Number	
	Description	Condenser Jar	STJ-10000-000
SPEED TRA	Details	For use with EZ-2.2 ar Spare condenser jar.	nd EZ-2.3.

NOTE: For fitting instructions, please refer to the EZ-2 User Manual.

Series 3 Consumables

Series 3 Chamber Door Seal			Part Number
Dimensions	435 m	m x 444 mm (W x H)	70-2050/S
Details	For Series 3 evaporators.	Replacement chamber door seal evaporators.	for Series 3

	Series 3 Infra-Red Lamps			Part Number
	Quantity		Set of two.	70-1846/S
(((€)	Details	For Series 3 evaporators.	Replacement IR lamps for Series	3 evaporators.

Series 3 SampleGuard Battery Housing Seal			Part Number
Quantity	Set of one.		70-1848/S
Details	For Series 3 evaporators.	Replacement SampleGuard batte for Series 3 evaporators.	ery housing seal

	Series 3 SampleGua	ard Probe Sealing O	obe Sealing O-Ring	
	Quantity		Set of four.	70-1847/S
000	Details	For Series 3 evaporators.	Replacement SampleGuard prob for Series 3 evaporators.	e sealing o-rings

Series 3 SampleGuard Probes

All Series 3 SampleGuard probes are HCl-compatible. Probes are a consumable item.

	Series 3 SampleGuard Probes			Part Number
The same	Length		445 mm	70-2091/S
	Details	For Series 3 evaporators.	Colour: Blue For Rotor position A1 (Control)	

Series 3 SampleGu	Part Number		
Length	655 mm	70-2090/S	
Details	For Series 3 evaporators.	Colour: Grey For Rotor positions A1 (Auxiliary	r) and B4 (Control)

Series 3 SampleGua	ard Probes		Part Number
Length		765 mm	70-2092/S
Details	For Series 3 evaporators.	Colour: Red For Rotor position B4 (Auxiliary)	

Series 3 SampleGuard Probe Blanking Plug			Part Number
Quantity			70-1852/S
Details	For Series 3 evaporators.	Replacement SampleGuard Prob for Series 3 evaporators.	e Blanking Plug

NOTE: For fitting instructions, please refer to the *Series 3 Installation & Maintenance Manual*.

This page intentionally left blank.

This page intentionally left blank.

This page intentionally left blank.

Genevac Patents

Genevac products are protected by the following patents and patent applications.

1297873	2332865	1297873 FR	2396575
1153278	2334688	1556149 FR	2363745
1073505 FR	6,605,474	1556149	2332865
699 18 734.6-08	1297874	600 07 636.9-08	2351683
699 18 733.8-08	1383605	4465277	6,878,342
699 09 770.3-08	1556149	1196757 CH	7,252,803
600 07 636.9-08	1196757	2362590	7,503,997
1297874 CH	1153278	1073505 CH	2024048
1297873 CH			

All specifications are subject to change without notice. Coolheat®, VacRamp™, Dri-Pure®, SampleGuard™, SampleGenie™ and associated logos are trade-marks of Genevac Ltd. Unauthorised use is prohibited.

Your local Genevac sales representative will be happy to advise on the availability of special order items in addition to the sample holders included in this brochure.

Genevac Ltd. Genevac Inc.
The Sovereign Centre SP Scientific
Farthing Road 3538 Main Street
Ipswich Stone Ridge
IP1 5AP NY12484

United Kingdom United States of America

Tel: Tel:

 Sales:
 +44 (0) 1473 240000
 Sales:
 (1) 845 267 2211

 Service:
 +44 (0) 1473 243000
 Service:
 (1) 877 548 4666

 Fax:
 +44 (0) 1473 461176
 Fax:
 (1) 845 267 2212

Email: Email:

 Sales:
 salesinfo@genevac.co.uk
 Sales: sales@genevacusa.com

 Service:
 service@spscientific.com
 Service: service@spscientific.com

Application Support: applications@genevac.co.uk Application Support: applications@genevac.co.uk

http://www.spscientific.com http://www.spscientific.com